KEDIA ADVISORY

DAILY BULLION REPORT

28 May 2024

- BULLDEX
- GOLD
- SILVER



Kedia Stocks & Commodities Research Pvt. Ltd.



Research Advisory | White Labelling | Digital Marketing

DAILY BULLION UPDATE

1,0

KEDIA ADVISORY

28 May 2024

BULLDEX SNAPSHOT

Ras

Commodity	Expiry	Open	High	Low	Close	% Change
MCXBULLDEX	26-Jun-24	18829.00	18932.00	18653.00	18898.00	1.80
MCXBULLDEX	25-Jul-24	18853.00	18969.00	18800.00	18885.00	1.53

BULLION SNAPSHOT

Commodity	Expiry	Open	High	Low	Close	% Change
GOLD	5-Jun-24	71595.00	72126.00	71456.00	72009.00	1.06
GOLD	5-Aug-24	72187.00	72431.00	71725.00	72305.00	1.08
GOLDMINI	5-Jun-24	71847.00	72150.00	71552.00	72001.00	0.87
GOLDMINI	5-Jul-24	71801.00	72335.00	71704.00	72217.00	0.99
SILVER	5-Jul-24	91479.00	94777.00	91461.00	94608.00	4.48
SILVER	5-Sep-24	93356.00	96496.00	93200.00	96357.00	4.34
SILVERMINI	28-Jun-24	91121.00	94595.00	90899.00	94439.00	4.80
SILVERMINI	30-Aug-24	92898.00	96304.00	92898.00	96173.00	10.71

OPEN INTEREST SNAPSHOT

Commodity	Expiry	% Change	% Oi Change	Oi Status
MCXBULLDEX	26-Jun-24	1.80	52.17	Fresh Buying
MCXBULLDEX	25-Jul-24	1.53	500.00	Fresh Buying
GOLD	5-Jun-24	1.06	-13.28	Short Covering
GOLD	5-Aug-24	1.08	7.29	Fresh Buying
GOLDMINI	5-Jun-24	0.87	-25.24	Short Covering
GOLDMINI	5-Jul-24	0.99	4.90	Fresh Buying
SILVER	5-Jul-24	4.48	8.73	Fresh Buying
SILVER	5-Sep-24	4.34	5.92	Fresh Buying
SILVERMINI	28-Jun-24	4.33	4.80	Fresh Buying
SILVERMINI	30-Aug-24	4.20	10.71	Fresh Buying

INTERNATIONAL BULLION SNAPSHOT

Commodity	Open	High	Low	Close	% Change
Gold \$	2334.50	2358.56	2332.36	2350.74	0.74
Silver \$	30.52	31.85	30.43	31.63	4.30

RATIOS

Ratio	Price	Ratio	Price	Ratio	Price
Gold / Silver Ratio	76.11	Silver / Crudeoil Ratio	14.45	Gold / Copper Ratio	80.05
Gold / Crudeoil Ratio	11.00	Silver / Copper Ratio	105.17	Crudeoil / Copper Ratio	7.28

Disclaimer: http://bit.ly/2ziDavw



in @kediaadvisory





Page No. 2

Important levels for Importers/Exporters

KEDIA ADVISORY

28 May 2024

(O

Important levels for Jewellery/Bullion Dealers

Raz

W.	Booking Price for Sellers	Booking Price for Buyers		Booking Price for Sellers	Booking Price for Buyers
MCX GOLD	72319.00	71699.00	MCX SILVER	95328.00	93888.00
	72529.00	71489.00		96088.00	93128.00

R	Booking Price for Sellers	Booking Price for Buyers
RUPEE	83.29	82.93
KUPEE	83.51	82.71

ME.	Booking Price for Sellers	Booking Price for Buyers		Booking Price for Sellers	Booking Price for Buyers
COMEX	2367.30	2342.00	COMEX	32.24	31.42
GOLD	2380.20	2329.10	SILVER	32.55	31.11

Click here for download Kedia Advisory Special Research Reports



Disclaimer: http://bit.ly/2ziDavw











Technical Snapshot



BUY GOLD JUN @ 71800 SL 71500 TGT 72200-72400. MCX

Observations

Gold trading range for the day is 71195-72535.

Gold ticked up as investors assessed diminishing bets of U.S. interest rate cuts.

Federal Reserve officials indicated that it would likely take longer than anticipated for inflation to fall to 2%.

China's April net gold imports via Hong Kong down 38% from March

Gold demand in India slightly improved after prices corrected from a record high



Trading Levels

Commodity	Expiry	Close	R2	R1	PP	S 1	S2
GOLD	5-Jun-24	72009.00	72535.00	72275.00	71865.00	71605.00	71195.00
GOLD	5-Aug-24	72305.00	72860.00	72585.00	72155.00	71880.00	71450.00
GOLDMINI	5-Jun-24	72001.00	72500.00	72250.00	71900.00	71650.00	71300.00
GOLDMINI	5-Jul-24	72217.00	72715.00	72465.00	72085.00	71835.00	71455.00
Gold \$		2350.74	2373.20	2361.64	2347.00	2335.44	2320.80

Disclaimer: http://bit.ly/2ziDavw





OI & Volume

KEDIA ADVISORY

Technical Snapshot



BUY SILVER JUL @ 94000 SL 93500 TGT 94800-95400. MCX

Observations

Silver trading range for the day is 90300-96930.

Silver gains due to optimism about China's economic growth and escalation in Israel-Hamas war.

China launched a state-backed investment fund to boost semiconductor industry.

Fed's Bostic warns of upward pressure on prices and potential delay in interest rate cuts.

Investors await the personal consumption expenditures (PCE) price index due on Friday.

OI & Volume



Spicaa	
SILVER SEP-JUL	1749.00
SILVERMINI AUG-JUN	1734.00

Trading Levels

Commodity	Expiry	Close	R2	R 1	PP	S 1	\$2
SILVER	5-Jul-24	94608.00	96930.00	95770.00	93615.00	92455.00	90300.00
SILVER	5-Sep-24	96357.00	98645.00	97500.00	95350.00	94205.00	92055.00
SILVERMINI	28-Jun-24	94439.00	97005.00	95720.00	93310.00	92025.00	89615.00
SILVERMINI	30-Aug-24	96173.00	98530.00	97350.00	95125.00	93945.00	91720.00
Silver \$		31.63	32.72	32.17	31.30	30.75	29.88

Disclaimer: http://bit.ly/2ziDavw





NEWS

28 May 2024

KEDIA ADVISORY

Gold prices ticked up as investors assessed diminishing bets of U.S. interest rate cuts ahead of a key inflation report due later in the week. Federal Reserve officials indicated that it would likely take longer than anticipated for inflation to fall to 2%, the minutes of its latest policy meeting showed. Fed Governor Christopher Waller said it's possible that a key underlying interest rate that influences the potency of monetary policy may rise in the future after years of declines, but it's too soon to say if that will happen.

Asia Gold: Price dip fails to spur India retail demand; China premiums dip - Gold demand in India slightly improved after prices corrected from a record high but retail purchases remained lower than normal prompting dealers to widen discounts, while demand in China also suffered with premiums edging lower. Indian dealers offered a discount of up to \$13 an ounce over official domestic prices, versus last week's discount of \$10. In top consumer China, premiums were seen between \$15-\$20 per ounce over benchmark spot prices, versus \$16-\$30 last week. Bullion is being sold between at par to \$2.50 premiums in Singapore, and at par to \$2.00 premiums in Hong Kong. In Japan, dealers sold gold at a \$0.25-\$0.50 premium, slightly lower than last week's range.

China's April net gold imports via Hong Kong fall 38% m/m - China's net gold imports via Hong Kong slumped 38% in April from the previous month, Hong Kong Census and Statistics Department data showed. The drop comes as elevated prices and economic challenges prompted a reduction in import quotas by the central bank, which is focused on stabilizing the yuan. Net imports into the world's top gold consumer stood at 34.575 metric tons in April, compared with 55.836 metric tons in March, data showed. Total gold imports via Hong Kong were down about 32% at 43.261 metric tons.


India's gold imports seen falling as record price prompts jewellery swaps - India's gold imports in 2024 could fall by nearly a fifth from the previous year, as record high prices spur retail consumers to exchange old jewellery for new items. Lower imports by India, the world's second biggest consumer of the precious metal, could cap a rally that carried global prices to a record. In the March quarter, scrap supplies jumped 10% from a year ago to 38.3 tons, data from the World Gold Council showed. India imported 744 metric tons of gold in 2023. Jewellery demand accounts for three-quarters of the total demand, while investment demand makes up the rest.

China PBOC Buys Gold for 17th Month as Prices Hit Record - China's central bank purchased gold for its reserves for a 17th consecutive month in March, extending a buying spree that has helped the precious metal surge to a record. The People's Bank of China's gold held rose 0.2% to 72.74 million troy ounces, the smallest increase in the run of monthly purchases since November 2022. Gold has been on a tear in the past two months, hitting records on expectations of lower US interest rates. China's official reserve assets rose to the highest since November 2015, and foreign exchange reserves rose to \$3.2457 trillion.

Disclaimer: http://bit.ly/2ziDavw



in @kediaadvisory







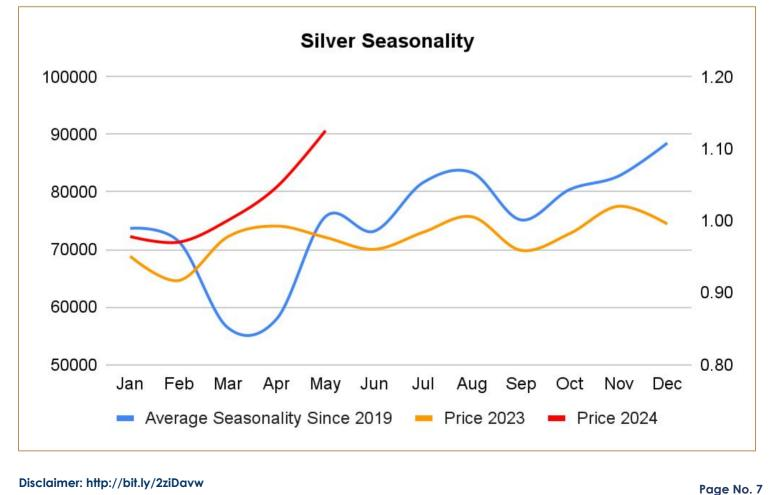
SEASONALITY 28 May 2024

kediaadvisory.com

in @kediaadvisory

KEDIA ADVISORY





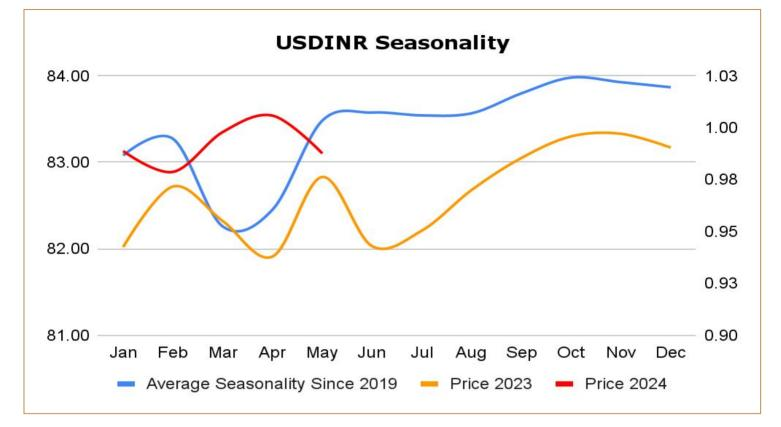
/kediaadvisory

@kediaadvisory

USDINR Seasonality & Economical Data KEDIA

KEDIA ADVISORY

8



Weekly Economic Data

Date	Curr.	Data	Date	Curr.	Data
May 27	EUR	German ifo Business Climate	May 30	USD	Goods Trade Balance
May 27	EUR	Belgian NBB Business Climate	May 30	USD	Prelim Wholesale Inventories m/m
May 28	EUR	German WPI m/m	May 30	USD	Pending Home Sales m/m
May 28	USD	S&P/CS Composite-20 HPI y/y	May 30	USD	Natural Gas Storage
May 28	USD	CB Consumer Confidence	May 30	USD	Crude Oil Inventories
May 29	EUR	German GfK Consumer Climate	May 31	EUR	German Retail Sales m/m
May 29	EUR	M3 Money Supply y/y	May 31	EUR	French Prelim CPI m/m
May 29	EUR	Private Loans y/y	May 31	EUR	French Prelim GDP q/q
May 29	USD	Richmond Manufacturing Index	May 31	EUR	Core CPI Flash Estimate y/y
May 30	EUR	Spanish Flash CPI y/y	May 31	EUR	CPI Flash Estimate y/y
May 30	EUR	Italian Monthly Unemployment Rate	May 31	EUR	Italian Prelim CPI m/m
May 30	EUR	Unemployment Rate	May 31	USD	Core PCE Price Index m/m
May 30	USD	Prelim GDP q/q	May 31	USD	Personal Income m/m

Disclaimer: http://bit.ly/2ziDavw



in @kediaadvisory



Page No. 8



DISCLAIMER

This Report is prepared and distributed by Kedia Stocks & Commodities Research Pvt Ltd. Our SEBI REGISTRATION NUMBER - INH000006156. for information purposes only. The recommendations, if any, made herein are expressions of views and/or opinions and should not be deemed or construed to be neither advice for the purpose of purchase or sale through KSCRPL nor any solicitation or offering of any investment /trading opportunity. These information/opinions/ views are not meant to serve as a professional investment guide for the readers. No action is solicited based upon the information provided herein. Recipients of this Report should rely on information/data arising out of their own investigations. Readers are advised to seek independent professional advice and arrive at an informed trading/investment decision before executing any trades or making any investments. This Report has been prepared on the basis of publicly available information, internally developed data and other sources believed by KSCRPL to be reliable. KSCRPL or its directors, employees, affiliates or representatives do not assume any responsibility for or warrant the accuracy, completeness, adequacy and reliability of such information/opinions/ views. While due care has been taken to ensure that the disclosures and opinions given are fair and reasonable, none of the directors, employees, affiliates or representatives of KSCRPL shall be liable for any direct, indirect, special, incidental, consequential, punitive or exemplary damages, including lost profits arising in any way whatsoever from the information/opinions/views contained in this Report. The possession, circulation and/or distribution of this Report may be restricted or regulated in certain jurisdictions by appropriate laws. No action has been or will be taken by KSCRPL in any jurisdiction (other than India), where any action for such purpose (s) is required. Accordingly, this Report shall not be possessed, circulated and/ or distributed in any such country or jurisdiction unless such action is in compliance with all applicable laws and regulations of such country or jurisdiction. KSCRPL requires such a recipient to inform himself about and to observe any restrictions at his own expense, without any liability to KSCRPL. Any dispute arising out of this Report shall be subject to the exclusive jurisdiction of the Courts in India.

KEDIA ADVISORY

KEDIA STOCKS & COMMODITIES RESEARCH PVT LTD

Mumbai, India SEBI REGISTRATION NUMBER - INH000006156 For more details, please contact: +91 93234 06035 / 96195 51022 Email: info@kediaadvisory.com

Regd.Off.: 1, 2, 3 & 4, 1st Floor, Tulip Bldg, Flower Valley Complex, Khadakpada Circle, Kalyan-(W), Mumbai-421301